





## ADVENTURE AWAITS... in the coolest corner of NC!!!

- Kayak/Canoe the New River
- Stroll Historic Downtown West Jefferson
- Bike the Virginia Creeper Trail
- Cruise the Blue Ridge Parkway
- Hike Mt. Jefferson or the Appalachian Trail

#### www.GoCreeksideCabins.com

## Christmas begins with the tree and the tree begins in Ashe County!

Ashe County Choose & Cut Christmas tree farms offer a wide range of experiences. Whether you are looking for a small, peaceful setting with beautiful mountain vistas or an energetic, fun-filled family adventure, you can find it in Ashe County.

Our guide tells you about our farms and what you can expect to find at each one. Some farms let you tag your tree in the summer or fall, so that your perfect Christmas tree is waiting for you, ready to cut, when your family visits during the Choose & Cut season.


#### **Stay Awhile in Christmas Tree Country**

Ashe County is known as the coolest corner of North Carolina—for good reason! From spectacular mountain views, hiking trails, fishing, and canoeing on the New River (the oldest river in North America) to a thriving art and Old Time music scene to shopping for antiques, local artisan crafts, and home-grown goodies—Ashe County has it all. Whatever the season, you'll love Ashe County.

To plan your next adventure in Ashe County, visit www.AsheChamber.com




OPENS
NOVEMBER
19<sup>th</sup>
2021





# Christmas Begins in... Ashe County The coolest corner of North Carolina.



## CLARK'S EVERGREEN & LANDSCAPING OPEN: Call for more information

FEATURES: Refreshments, hay rides, and restrooms.

We offer Fraser fir and White pine Christmas trees. Wreaths, roping, tree stands, tree drilling, and tree baling. Pre-tagging by customers (call for details)

DIRECTIONS: From Hwy 421, take Hwy 221 N. towards West Jefferson for 2 miles. Turn left on Cranberry Springs Road. Travel approximately 2.5 miles and turn right on Liberty Grove Church Road. Farm will be on the right just after the church.

Clark Reavis • 2930 Liberty Grove Church Road, Fleetwood, 28626 336-877-5014 or 336-877-7615 • clarksevergreens@yahoo.com

#### DAVIS TREE FARM

OPEN: Nov 20-Dec 24 • Mon-Sat ~ 10am-5pm • Sun ~ 1pm til dusk

We have Fraser fir Christmas trees of all sizes. Handmade wreaths in various sizes and shapes (crosses, Christmas trees, etc.). We accept pre-orders and can have the tree cut and baled for quick pick-up. Pre-tagging in late summer or early fall.

DIRECTIONS: From West Jefferson, take Hwy. 194 N to Warrensville and on to Lansing. Turn right to continue on Hwy. 194 N, go approximately ½ mile, turn right on Piney Creek Road (at old Lansing school). Go approx. 1.5 miles, farm is on right.

Glenn Davis • 1620 Piney Creek Rd, Lansing, 28643 336-384-3388 or 336-957-7265 • davisnc@skybest.com

#### ♠ FROSTY'S CHOOSE-N-CUT

OPEN: Nov 19th • Fri ~ 3-6pm • Sat ~ 9am-6pm • Sun ~ 12-6pm

FEATURES: Live music, Santa, call for schedule. Build a wreath station, hay rides, live nativity, bonfires, refreshments, restrooms, and Christmas shop.

We have Fraser fir Christmas trees of all sizes, including "snow-kissed" Fraser fir. Handmade wreaths and roping. Tree baling. Tours by appt. Mail order available. Pre-tagging starting January 1st.

DIRECTIONS: From NC Hwy. 221 N, turn left at NC Hwy. 163/ Hwy. 194 intersection. Take first left at next light on Beaver Creek School Rd. Travel approx. 2.5 miles, Frosty's will be on right.

Andrew, Matthew & Thomas Sexton • 2152 Beaver Creek School Rd, West Jefferson, 28694 800-238-TREE • frosty@gofrostys.com • www.GoFrostys.com

#### **A** IVY POINT FARM

OPEN: Nov 16-Dec 15 • Fri-Sat ~ 10am-4pm • Sun ~ 12-4pm

We offer Fraser fir Christmas trees (all sizes) and handmade wreaths. NC designated Century Farm—our farm was founded in 1905. Pre-tagging starting in August (tag your tree and visit our u-pick raspberry and blueberry fields). Norway spruce available

for B&B. Refreshments and restrooms.

DIRECTIONS: From NC Hwy. 221 N, turn left at NC Hwy. 163/ Hwy. 194 intersection. Take first left at next light on Beaver Creek School Rd. Travel approx. 2 miles. Our farm is on both sides of the road.

James & Kathy Barlow • 1789 Beaver Creek School Rd, West Jefferson, 28694

336-846-2470 or 336-877-7450 • jcbarlow@skybest.com

#### **奉LIL' GRANDFATHER TREE FARM**

OPEN: Nov 25-28; Dec 3-5 • Fri-Sat ~ 9am to dark Sun ~ 12pm to dark

FEATURES: Horse rides, hay rides, hay bale movie theater, Santa, refreshments, vendors with crafts, and restrooms.

We have Fraser fir, White pine, Blue spruce, Concolor fir, Canaan fir, and Nordmann fir. Handmade wreaths, roping, and tree stands. We machine shake, drill, and bale. B&B also available. Trees over 15' by appt.

DIRECTIONS: From Winston Salem, take Hwy. 421 N towards N. Wilkes. Turn right on Exit 282, turn right onto Hwy. 115. Travel 3 miles and turn left on Hwy. 18 N. at Wendy's. Travel 18.3 miles 'up the mountain'. Lil' Grandfather is the first Christmas tree farm on right.

Buddy & Della Deal • 15371 NC Hwy 18 S., Laurel Springs, 28644 336-372-9613 • info@lilgrand.com • www.LilGrand.com

#### LONG'S CHOOSE & CUT CHRISTMAS TREES OPEN: Nov 20-21, 25-28; Dec 4-5, 11-12

9am to dark • Weekdays by appt

FEATURES: Frosty the Snowman, restrooms, and ATV rides available to different areas of the farm.

We offer Fraser fir and White pine Christmas trees (various sizes), handmade wreaths, roping, and tree stands. We will cut, trim, drill, bale, and load your tree. Pre-tagging July through Oct. Visit our website for a coupon. Watch for the 55 foot Snowman!

DIRECTIONS: From Wilkesboro, take Hwy. 16 N. to Glendale Springs. After passing the Blue Ridge Parkway, farm is 2 miles on the right.

Tim Long • 8306 Hwy. 16 S., West Jefferson, NC 28694 336-246-3659 • info@longstreefarm.com • www.LongsTreeFarm.com

#### A LYALLS NURSERY

OPEN: Nov 23 - Dec 24 • Mon - Sun ~ 9am - 6pm

FEATURES: Refreshments, snacks, and restrooms.

We have Fraser fir and Colorado Blue spruce Christmas trees (various sizes), wreaths, roping, and tree stands. We will cut, trim, drill, bale, and load your tree. Our farm is on level ground, so walking is easy. If the weather is bad, you can pick a tree from your vehicle. Pre-tagging starting Oct 1st.

DIRECTIONS: From intersection of Hwy. 221/Hwy. 163. Take Hwy. 163 approx. 0.6 mile and turn left on Mt. Jefferson Rd. Go approx. 0.3 mile, turn right on Sexton Rd. Go approx. 300 ft. and turn left on Mt. Valley Dr. Farm on the right.

Eddie & Shannon Lyalls • 238 Mt. Valley Dr., West Jefferson, 28694 336-846-7516 or 336-977-0067 lyallstrees@skybest.com • www.LyallsTrees.com

#### **AMISTLETOE MEADOWS**

OPEN: Nov 20-21, 26-28; Dec 4-5, 11-12 • 9am to dark or by appt FEATURES: Hay rides, refreshments, and restrooms.

From our fields to your family... We are an award-winning small family farm that primarily grows Fraser fir, a beautiful tree native to the NC mountains. In our little part of the world, we like to say 'we're farm to family'. Each of our trees is trimmed and tended by hand with one goal in mind - to be the tree that your family chooses for Christmas this year. We handcraft a variety of wreaths and garlands and we grow White pine, Blue spruce, and Leyland cypress.

DIRECTIONS: From Winston Salem, Take Hwy 421 N to Wilkes. Take Hwy 16 N (25 miles). Turn right on Hwy 88 E for 8 miles. Turn left onto Mistletoe Meadows Pkwy (gravel road with big sign) and follow to Choose & Cut barn. From Charlotte: Take I-77 N to Exit 73B to Wilkes and follow as above.

Joe Freeman • 270 Mistletoe Meadows Pkwy, Laurel Springs, 28644 336-982-9754 or 336-465-9754 • mistletoem@skybest.com www.MistletoeMeadows.com

## WAYLAND'S NURSERY OPEN: Nov 13 - Dec 23 • Mon-Sun, 9am-5pm

FEATURES: Gift shop, refreshments, and restrooms.

We have Fraser fir, Nordmann fir and white pine Christmas trees in various sizes up to 10 feet tall. Wreaths, roping, tree stands, tree drilling, net bagging, and tree baling. Specialty wreaths available for pre-order. Pre-tagging Sept 1. Tours by appt. Gift shop with homemade gifts.

DIRECTIONS: From Wilkes Hwy. 421 N. turn right on Hwy. 16 N. Go to top of the mountain, turn left on Hwy. 163. Travel 5.5 miles to Boggs Rd. (on right). Travel 3 miles to Cox Rd. and turn left. Travel 0.5 mile to Round Knob Church Rd. and turn left. Travel 1/4 mile to Round Knob Ridge Rd., turn right and bare right. Signs posted.

Wayland & Andrew Cox • 1003 Round Knob Ridge Rd., West Jefferson, 28694 • 336-977-1586 or 336-309-9436 (Andrew) • wecox50@skybest.com

\*\*Farms that allow pre-tagging are marked with a 🍆

Learn more about Ashe County Christmas trees and help to plan your visit to Christmas Tree Country at www.AsheCountyChristmasTrees.com

# Planning Your Visit to a Choose & Cut Farm

#### Be prepared for an adventure!

Make sure you wear proper clothing, especially foot wear. If you plan to cut your own tree, bring gloves. Many farms offer refreshments, but not all. Have water on hand. Also consider that not all farms have restrooms.

#### Be aware of your surroundings...

Many farms try to keep their fields well-groomed, but it is an outdoor adventure, which means there will be stray tree stumps or blackberry vines or even ant hills. In Ashe County, the most popular tree variety is the Fraser Fir. Fraser Firs grow best on a slope, so be prepared to walk on an incline.

#### Become familiar with the farm...

All farms are different. Some will cut the tree for you, others may expect you to cut the tree yourself. Some will charge you by the foot while others by the individual tree. Not all farms take credit cards so bring cash. Call ahead or visit the farm's website to learn more about the one you are going to visit.

#### Be ready for more fun and adventures...

Ashe County has so many wonderful restaurants, shops, galleries and places to stay. To plan your adventure in Ashe County, visit www.AsheChamber.com.

# Looking for the Perfect Christmas Tree?

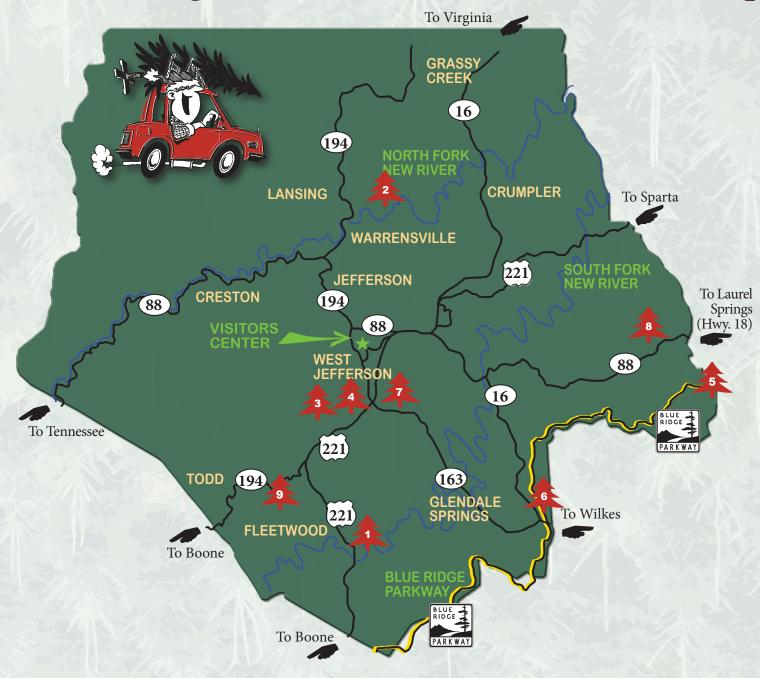
You'll find it in Ashe County the coolest corner of North Carolina!

Ashe County grows more Christmas trees than any other county in the United States. Our farmers have carefully cultivated Christmas trees on family-owned farms for generations. We are proud of our Christmas trees and we are proud of our farming heritage.

We'd like to share both with you. Visit us in Christmas tree country... Ashe County, North Carolina

### Ashe County Christmas Tree Association

# Ashe County Choose & Cut Christmas Tree Map



#### CHECK OUT THE FARM WEBSITES OR CALL

to get up-to-date information on opening days, hours, and special events.

Visit in the summer or fall—some farms let you pre-tag your tree.